Raja N.L.Khan Women's College (Autonomous)

Botany

UG-SEM-II Paper – C3T

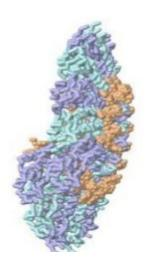
Prepared by Dr. S.K.Maiti

Tobacco Mosaic Virus

What is TMV?

TMV is a virus that infects plants. In fact, it was the first virus to be discovered (by Martinus Beijerinck in 1898) and has since been used in many studies to work out how viruses replicate and move between cells.

- TMV (Tobacco mosaic virus) is the most serious pathogen causing mosaic on tobacco leaves. It is transmitted by artificial inoculation but not by insect vectors.
- TMV is the most resistant virus known so far of which the thermal death point is 90°C for 10 minutes.
- This is the first virus that was crystallized in 1935 by <u>W.M.</u> <u>Stanley</u> in the U.S.A.



Symptoms

This virus is able to infect over 199 plant species (not just tobacco), these include: tomato, pepper, cucumber and several ornamental flowers.

- The virus causes a mosaic pattern of brown spots on the surface of leaves. The virus doesn't usually cause the plant to die, but can seriously stunt its growth.
- Lower leaves can suffer from 'mosaic burn' in hot and dry weather, where large areas of the leaf die.

Symptoms:

- First appear on new leaves
- Mottling
- · Greening & yellowing of leaves
- · Green parts normal growth
- Yellow parts growth stop
- Result green parts form pits
- If infection in early stage leaf twist & malformed
- Old leaves yellow parts brown
- · Partial sterility in pollens





How does it infect?

- This virus cannot get into plants on its own. Plants are usually infected via plant wounds after human handling or via contaminated equipment.
- The virus can also contaminate seeds, which then grow into infected plants.
- People smoking tobacco can even carry the virus to new plants on their hands.

• Once inside the plant, the virus releases its genetic code (RNA). The plant gets confused by this code, mistaking it for its own, and starts to produce virus proteins.

How does it spread?

One of the viral proteins is a special movement protein, which widens the channels between the plant cells (plasmodesmata). This allows the virus to spread to neighboring plant cells. Eventually the virus can enter the plant's main water and sugar tubes (xylem and phloem) and spread to the whole plant.

What are the effects on the plant?

Viral replication disrupts the plant, distracting it from its own processes, such as photosynthesis and results in the yellowing of leaves. The virus is able to replicate quickly and can account for 10-40% of all protein in infected leaves.

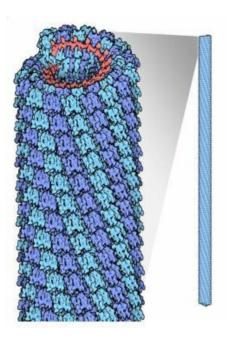
What does it look like?

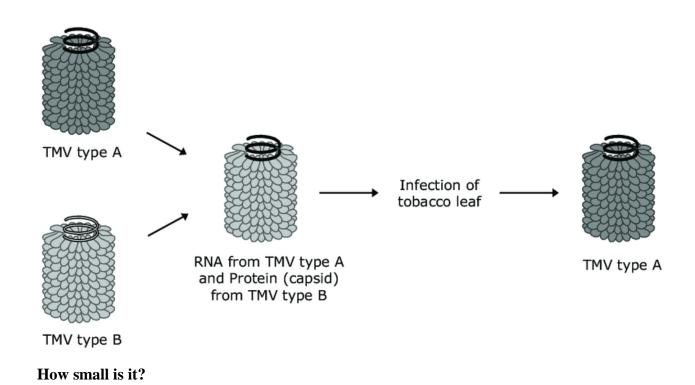
It is rod-shaped, and composed of two main parts:

- 1. Coat proteins 2139 identical proteins coat and protect the RNA code. These proteins make up 95% of viral weight.
- 2. RNA code A single strand of RNA code forms a spiral structure inside the protein coat. The RNA hijacks plant cells, by forcing them to produce viral proteins. Once the coat protein and RNA come into contact, they quickly assemble themselves into new viruses. These can then spread to other parts of the plant or to new plants.

Description of Molecule

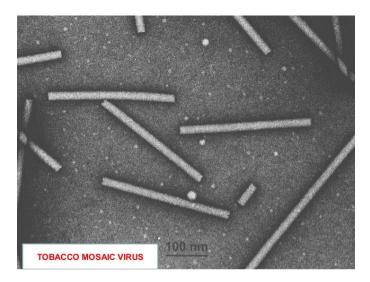
- TMV has one strand of RNA, shown in red.
- RNA is wrapped with stacks of protein, shown in blue.
- Protein Coat: 2,130 copies of a small protein stack on top of each other, spiraling downward.
- RNA strand is encoded in four proteins, transporting the RNA from cell to cell and allowing the virus to spread.





Viruses are very small!

The TMV virus is 300 nanometers long and 18 nanometers wide. This means that 500,000 TMV viruses could fit into the length (15cm) of 1 unsharpened pencil! Why is it a problem? The virus is very stable; it can withstand temperatures of 4°C up to 50°C. It is also able to survive outside the plant for up to 50 years. It is particularly good at spreading between plants grown close together in greenhouses. Finally TMV's wide host range means in can spread between fields of different crops.



How can it be controlled?

Removing infected plants, washing hands in between planting, and rotating crops can all help to control the spread of TMV.

Farmers can also choose to grow TMV resistant plants.

Disease Management

- Removal of crop resides & infected plants
- · Removal of solanaceous weeds
- Crop rotation of 2 years
- Wash hand with Trisodium phospate
- · Wash agril. equipments in Trisodium phospate
- No smoking
- · Disease resistant varieties- Ambalema